SYSTEM OVERVIEW: WIRE GUIDE EXTREME | S100

With the ability to achieve up to 7m widths, the Extreme System consists of robust hardware and a premium aluminium cassette, providing a solution for significantly heavier and impressive shading systems. The perfect solution for internal applications, domestic or commercial, the extreme system creates a new opportunity to achieve greater, grander beautiful blinds.

AESTHETIC FEATURES

- Powder coated robust die cast brackets.
- Stylish cassette hides componentry while offering a sophisticated overall look.
- Cassette features colour matched end plates.

ASSEMBLY / INSTALLATION BENEFITS

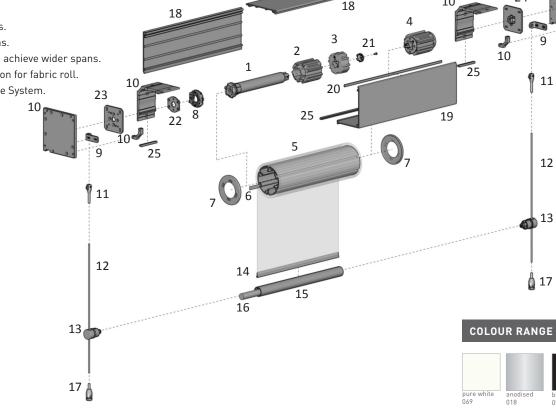
- Zamack adaptor (for star head motor only) with fixing screws to ensure a secure motor attachment for large blinds.
- Round heavy duty weight bar with floating end cap for self-adjusting alignment .
- Easy Wire guide tensioning at base of blind for adjustment and maintenance.
- Optional tension spring provides virtually maintenance free wire guide tension, automatically adjusting to cable stretch and contraction.
- Adjustable bearing idler.
- Choice of three rigid design aluminium tube sizes;
 110mm, 130mm & 160mm with simple spline and component attachments.

FUNCTIONAL BENEFITS

- Motorised or gear control options.
- Top, Face and Side fix applications.
- Heavy duty tubes & weight bar to achieve wider spans.
- Cassette provides added protection for fabric roll.
- Secure Stainless Steel Wire Guide System.

SYSTEM OPTIONS





SYSTEM INDEX

10

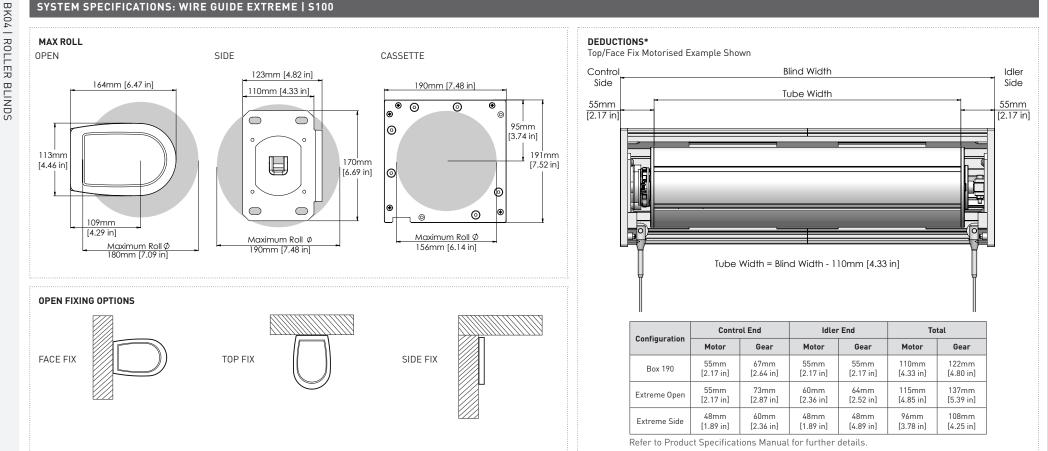
black

050

	1	M50 Motor SOMFY ZAMACK *
:	2	Extreme Universal Crown Wheel RB80-0701-073100
	3	Extreme Drive Wheel RB80-0301-073100
	4	Extreme Bearing Idler RB80-0201-073100
:	5	S100 Aluminium Tube [STD, HD & XHD] RB93-01#0-000#00
	6	15mm Flat Spline [OR 6mm round spline*] RB92-1501-001100
:	7	Extreme Tube End Plate [STD, HD & XHD] RB80-0601-0731#0
	8	SOMFY Zamack Adaptor RB56-0762-014050
:	9	Wire Guide Adaptor Plate & Screws RB80-0481-xxx000
	10	Extreme Cassette End Plate & Screws for both sides RE01-1105-xxx000
	11	Fork Swage Terminal RE24-1314-009400
	12	Stainless Steel Wire - 4mm RB91-3602-006040
:	13	Extreme FD42 Wire Guide End Cap RB91-1340-xxx003
÷	14	3.5mm Round Spline *
	15	Extreme FD42 Weight Bar SB06-1304-xxx600
:	16	Weight Bar Ballast * [max 28 Diameter]
	17	Tension Bracket & Flat Head Stud Terminal RE24-2601-009040
	18	Extreme Cassette Top & Back Extrusion RE01-0106-xxxLLL
:	19	Extreme Cassette Front Cover Extrusion RE01-0107-xxxLLL
	20	Foam Tape SB91-0516-xxx009
	21	Somfy Clip [Non Acmeda Item]
	22	Somfy Zamack Adaptor Spacer RB80-0411-xxx050
	23	Extreme Sq. Cntrl Bracket Plate – SIDE FIX RB80-1501-xxx110
:	24	Extreme Sq. Idle Bracket Plate – SIDE FIX RB80-1502-xxx110
	25	Fabric Brush - T-Slot Fit - 10mm High SB91-0012-050300
	xxx= co * Non /	Acmeda Item
		O ROLLEASE ACMEDA

BK04 | ROLLER BLINDS

SYSTEM SPECIFICATIONS: WIRE GUIDE EXTREME | \$100



RECOMMENDED MAXIMUM WIDTH - MOTORISED SYSTEM *

TUBE	MAX WIDTH	MAX DROP	MAX WIDTH BOX 190	MAX DROP BOX190
S100 110mm	5.6 metres	10 metres	5.6 metres	10 metres
S100 130mm	6.6 metres	10 metres	6.6 metres	6.5 metres
S100 160mm	7.0 metres	10 metres	NA	NA

RECOMMENDED MAXIMUM WIDTH - GEAR SYSTEM *

TUBE	MAX WIDTH	MAX DROP	MAX WIDTH BOX 190	MAX DROP BOX 190
S100 110mm	5.6 metres	4 metres	5.6 metres	4 metres
S100 130mm	6.6 metres	4 metres	6.6 metres	4 metres

* Refer to Product Specifications Manual for further details.

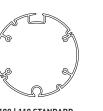
및 WIDTH (m) 2.0 60 22 4

ALUMINIUM TUBES



TUBE CAPACITY CHART

7.0





CODE: RB93-0110-000600 0.D: 110mm Length: 6metres

S100 | 130 HEAVY DUTY

RB93-0130-000700

130mm

7metres

CODE:

Length:

0.D:



S100 | 160 EXTRA HEAVY DUTY

CODE: RB93-0160-000700 0.D: 160mm Length: 6.8metres



AUSTRALIA | EUROPE | USA info@rolleaseacmeda.com | rolleaseacmeda.com ©Copyright 2016 Rollease Acmeda Group