

Our legacy system is our most versatile and offers a robust large single, or dual shade system with a smooth operation that can handle shades up to 16' wide and up to 280 sq.ft. before linking.

- Max width of 168" with the capacity to cover areas up to 280 sq.ft. before linking.
- Linking options for single and dual shade configurations.
- Accepts standard or reverse roll configurations for versatile and efficient installation.
- Works with Contract Series One and Contract Series Two systems.
- Side and bottom channels can be added for total light control in blackout or audio visual rooms.
- Bottom closure provides easy access for repairing or replacing shades.
- Closure panels are interchangeable between different size systems.
- Closure panels have slots to accommodate fabric brushes.
- Accommodates up to a 4-3/4" max roll diameter.
- Pockets and closure panels available in three popular sizes.
- 5" pocket has a corner feature for retaining wires on motorized shades.
- Pocket end plates require an extra 1/4" deduction.



Certifications



Complete this solution with any of our Texstyle commerical rated fabrics.

Colors



White Anodized

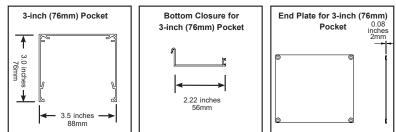




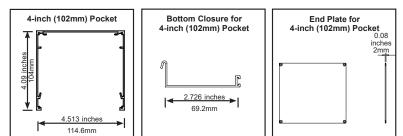
Copyright © 2021 Rollease Acmeda Issue Date: 5.27.2021

Front & Side View

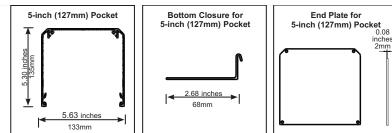
3" (76mm) Pocket



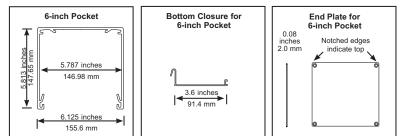
4" (102mm) Pocket



5" (127mm) Pocket



6" (152mm) Pocket



Additional Options

Edge Side Channels For improved light blockout

Internal Wire Guide Supporting complex





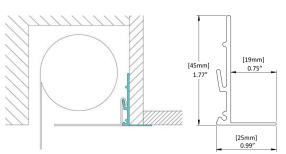


Switch System

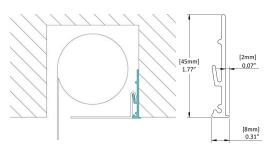
L & I Clip Profiles

.....

L-Clip



I-Clip



For use with bottom closures to hide recessed shades without the need for installing a pocket

Note: extrusions available in 16' lengths



Copyright © 2021 Rollease Acmeda Issue Date: 5.27.2021

